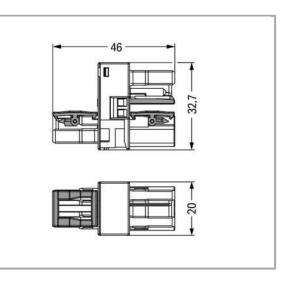
Data sheet | Item number: 770-1659

h-distribution connector; 2-pole; Cod. B; 1 input; 2 outputs; outputs on both sides; 3 locking levers; for flying leads; light green



www.wago.com/770-1659





Item description

- Protected against mismating and maintenance-free
- Components can be clearly printed on and color-coded to meet custom requirements

Note:

All connectors for mounted installations (snap-in versions for lighting fixtures or devices, all types of PCB and distribution connectors) are factoryequipped with locking levers to ensure plugs and sockets are securely locked. Additional locking levers are only required for flying leads (plug /socket).

Note on mismating protection:

All WINSTA[®] components are 100% protected against mismating when:

- a.) plugging different numbers of poles
- b.) plugging while rotated 180
- c.) plugging while laterally staggered

Subject to changes. Please also observe the further product documentation!

WAGO Kontakttechnik GmbH & Co. KG Hansastr. 27 32423 Minden Phone: +49571 887-0 | Fax: +49571 887-169 Email: info.de@wago.com | Web: www.wago.com



d.) plugging one pole

Safety information 1:

Application note for the U.S. market (USR): Some versions may also be used for current interruption in accordance with the UL certificate in select applications with currents below 16 A and voltages up to 600 V. For further information, please contact your local sales office.

Data Electrical data

Note on Contact Resistance	approx. 1 m Ω of contact resistance approx. 0.25 m Ω contact transition plug/socket
Ratings per IEC/EN 60664-1	
Ratings per	IEC/EN 60664-1

Ratings per	IEC/EN 60664-1
Rated voltage (III / 3)	250 V
Rated impulse voltage (III / 3)	4 kV
Rated current	25 A
Legend (ratings)	(III / 3)

Approvals per UL 1977

Rated voltage per UL 1977 (factory wiring only)	600 V
Rated current per UL 1977 (factory wiring only)	23 A

Connection data

No. of poles	2
Total number of potentials	2

Geometrical Data

Pin spacing	10 mm / 0.394 inch
Width	20 mm / 0.787 inch
Height	32,7 mm / 1.287 inch
Depth	51 mm / 2.008 inch

Mechanical data

Coding	В
Mating force of a plug-in connection	approx. 20 70 N (depending on pole number)
Retention force of a plug-in connection	When locked: > 80 N
Unmating force of a plug-in connection	when unlocked: approx. 20 70 N (depending on pole number)

Subject to changes. Please also observe the further product documentation!

WAGO Kontakttechnik GmbH & Co. KGDo you have any questions about our products?Hansastr. 27We are always happy to take your call at +49 (571) 887-44222.32423 MindenPhone: +49571 887-0 | Fax: +49571 887-169Email: info.de@wago.com | Web: www.wago.comEmail: info.de@wago.com | Web: www.wago.com

www.wago.com/770-1659



Number of mating cycles	200, without resistive load 100, with resistive load $\mathrm{I_N}$ = 25 A, tested
	(4 mm²/AWG 12)
Type of distribution connector	h-distribution connector (bi-directional)
Marking	12
Protection class	IP20
Note on protection class	Only when mated (these compact connectors are not designed for use in open, easily accessible areas).
Potential marking	12
Suitable	for flying leads

Plug connection

Socket/plug
Yes
locking lever
yes

Material Data

Color	light green
Insulating material	Polyamide 66 (PA 66)
Contact material	Copper or copper alloy (surface-treated)
Weight	14.8g

Environmental Requirements

Processing temperature	-5 +40 °C
Continuous operating temperature	-35 +85 °C
Note on Continuous Service Temperature	Insulating parts for temperatures ≤ 105 °C

Commercial data

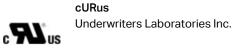
Packaging type	BOX
Country of origin	DE
GTIN	4055143561839
Customs Tariff No.	85366990990

Approvals / Certificates

UL-Approvals

			Certificate	
Logo	Approval	Additional Approval Text	name	
Subject to c	changes. Please also observe the further pro	oduct documentation!		
WAGO Kon	takttechnik GmbH & Co. KG	Do you have any questions about our products?		
Hansastr. 27		We are always happy to take your call at +49 (57	We are always happy to take your call at +49 (571) 887-44222.	
32423 Minc	len			
Phone: +49	571 887-0 Fax: +49571 887-169			
Email: info.de@wago.com Web: www.wago.com				





UL 1977

E45171 Sec. 9

Counterpart

1 in	nin nin	Item no.770-262 Socket; 2-pole; Cod. B; 4,00 mm²; light green	www.wago.com/770-262
ALL CAL	and the second	Item no.770-272 Plug; 2-pole; Cod. B; 4,00 mm²; light green	www.wago.com/770-272
-		Item no.771-8992/005-105 pre-assembled interconnecting cable; Eca; Socket/plug; 2-pole; Cod. B; Control cable 2 x 1.0 mm ² ; 1 m; 1,00 mm ² ; light green	www.wago.com/771-8992 /005-105
-		Item no.771-8992/205-105 pre-assembled connecting cable; Eca; Plug/open-ended; 2-pole; Cod. B; Control cable 2 x 1.0 mm ² ; 1 m; 1,00 mm ² ; light green	www.wago.com/771-8992 /205-105
-	_	Item no.771-8992/105-105 pre-assembled connecting cable; Eca; Socket/open-ended; 2-pole; Cod. B; Control cable 2 x 1.0 mm ² ; 1 m; 1,00 mm ² ; light green	www.wago.com/771-8992 /105-105

Compatible products

assembling

	ltem no.: 770-1626	
	Mounting plate; 2-pole; for distribution connectors; Plastic; black	www.wago.com/770-1626
	ltem no.: 770-1627	www.wooc.com/770_160-
	Mounting plate; 2-pole; for distribution connectors; Plastic; white	www.wago.com/770-1627
rotection		
-	ltem no.: 770-201	www.wogo.com/770.201
T .	Lockout cap; 12-pole, separable; 12-pole; for sockets; black	www.wago.com/770-201
-	ltem no.: 770-221	www.wooo.com/770.001
n .	Lockout cap; for socket; 12-pole; separable; white	www.wago.com/770-221
17999	ltem no.: 770-360	
	Lockout cap; for plugs; 5-pole; separable; yellow	www.wago.com/770-360

Subject to changes. Please also observe the further product documentation!

WAGO Kontakttechnik GmbH & Co. KG Hansastr. 27 32423 Minden Phone: +49571 887-0 | Fax: +49571 887-169 Email: info.de@wago.com | Web: www.wago.com



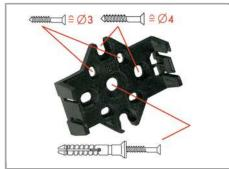
Download

Download

Downloads Documentation Apr 13, 2017 doc 23.6 kB 770-1659 doc - Datei Feb 19, 2019 xml 2.9 kB

Installation Notes

Installation



The mounting plate for distribution connectors can be mounted using commercially available screws or nail-drive anchors.



The distribution connectors are latched when mounted on the mounting plate.



To release the distribution connector, unlock the latch using a screwdriver.

Subject to changes. Please also observe the further product documentation!

WAGO Kontakttechnik GmbH & Co. KG Hansastr. 27 32423 Minden Phone: +49571 887-0 | Fax: +49571 887-169 Email: info.de@wago.com | Web: www.wago.com

Data sheet | Item number: 770-1659 www.wago.com/770-1659





All distributor connections are locked and protected against accidental disconnection directly after mating. Locking of any connection is released using a screwdriver, even if all connections are in use.

Product family

<i>WINSTA</i>® MIDI special Show all products from the family

Subject to changes. Please also observe the further product documentation!

WAGO Kontakttechnik GmbH & Co. KG Hansastr. 27 32423 Minden Phone: +49571 887-0 | Fax: +49571 887-169 Email: info.de@wago.com | Web: www.wago.com