
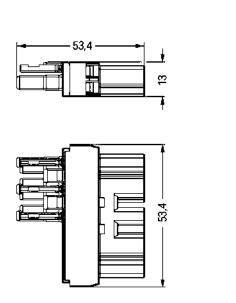


www.wago.com/770-903





Item description

- Protected against mismating and maintenance-free
- Additional variable coding is possible

Note:

All connectors for mounted installations (snap-in versions for lighting fixtures or devices, all types of PCB and distribution connectors) are factoryequipped with locking levers to ensure plugs and sockets are securely locked. Additional locking levers are only required for flying leads (plug /socket).

Note on mismating protection:

All WINSTA[®] components are 100% protected against mismating when:

- a.) plugging different numbers of poles
- b.) plugging while rotated 180
- c.) plugging while laterally staggered
- d.) plugging one pole

Safety information 1:

Application note for the U.S. market (USR): Some versions may also be used for current interruption in accordance with the UL certificate in select applications with currents below 16 A and voltages up to 600 V. For further information, please contact your local sales office.

Subject to changes. Please also observe the further product documentation!

WAGO Kontakttechnik GmbH & Co. KG Hansastr. 27 32423 Minden Phone: +49571 887-0 | Fax: +49571 887-169 Email: info.de@wago.com | Web: www.wago.com



Data Electrical data

Note on Contact Resistance	approx. 1 m Ω of contact resistance approx. 0.25 m Ω contact
	transition plug/socket

Ratings per IEC/EN 60664-1

Ratings per	IEC/EN 60664-1	
Rated voltage (III / 3)	400 V	
Rated impulse voltage (III / 3)	6 kV	
Rated current	25 A	
Rated voltage (III / 3) 2	250 V	
Rated impulse voltage (III / 3) 2	4 kV	
Legend (ratings)	(III / 3) ≙ Overvoltage category III / Pollution degree 3	

Approvals per UL 1977

Rated voltage per UL 1977 (factory wiring only)	600 V
Rated current per UL 1977 (factory wiring only)	23 A

Connection data

No. of poles	5
Total number of potentials	5

Geometrical Data

Pin spacing	10 mm / 0.394 inch
Width	47,8 mm / 1.882 inch
Height	13 mm / 0.512 inch
Depth	53,4 mm / 2.102 inch

Mechanical data

Coding	Α	
Mating force of a plug-in connection	approx. 20 70 N (depending on pole number)	
Retention force of a plug-in connection	When locked: > 80 N	
Unmating force of a plug-in connection	when unlocked: approx. 20 70 N (depending on pole number)	
Number of mating cycles	200, without resistive load 100, with resistive load I $_{\rm N}$ = 25 A, tested	
	(4 mm²/AWG 12)	
Type of distribution connector	Intermediate coupler	

Subject to changes. Please also observe the further product documentation!

WAGO Kontakttechnik GmbH & Co. KG Hansastr. 27 32423 Minden Phone: +49571 887-0 | Fax: +49571 887-169 Email: info.de@wago.com | Web: www.wago.com

Data sheet | Item number: 770-903

www.wago.com/770-903



Marking	L3 - L N	
Protection class	IP20	
Note on protection class	Only when mated (these compact connectors are not designed for use in open, easily accessible areas).	
Application	General mains applications	
Suitable	5- to 3-pole; L3 - L	

Plug connection

Contact type (pluggable connector)	Socket/plug
Mismating protection	Yes
Locking of plug-in connection	locking lever
Locking lever	yes

Material Data

Color	black	
Insulating material	Polyamide 66 (PA 66)	
Contact material	Copper or copper alloy (surface-treated)	
Fire load	0.338 MJ	
Weight	17.4 g	

Environmental Requirements

Processing temperature	-5 +40 °C	
Continuous operating temperature	-35 +85 °C	
Note on Continuous Service Temperature	Insulating parts for temperatures ≤ 105 °C	

Commercial data

Product Group	20 (WINSTA)
Packaging type	BOX
Country of origin	DE
GTIN	4045454424640
Customs Tariff No.	85366990990

Counterpart

Compatible products

Subject to changes. Please also observe the further product documentation!

WAGO Kontakttechnik GmbH & Co. KG Hansastr. 27 32423 Minden Phone: +49571 887-0 | Fax: +49571 887-169 Email: info.de@wago.com | Web: www.wago.com

Data sheet | Item number: 770-903

www.wago.com/770-903



protection

TTT	ltem no.: 770-201 Lockout cap; 12-pole, separable; 12-pole; for sockets; black	www.wago.com/770-201
TTT	Item no.: 770-221 Lockout cap; for socket; 12-pole; separable; white	www.wago.com/770-221
69999	l tem no.: 770-360 Lockout cap; for plugs; 5-pole; separable; yellow	www.wago.com/770-360

Downloads

Documentation

Bid Text			
770-903 GAEB X81 - Datei	Feb 19, 2019	xml 2.8 kB	Download
770-903 doc - Datei	Dec 10, 2014	doc 24.1 kB	Download

CAD/CAE-Data

CAD data		
2D/3D Models 770-903	URL	Download
CAE data		
EPLAN Data Portal 770-903	URL	Download
WSCAD Universe 770-903	URL	Download

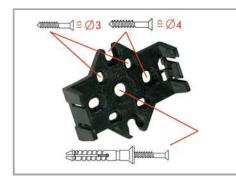
Installation Notes

Installation

Subject to changes. Please also observe the further product documentation!

WAGO Kontakttechnik GmbH & Co. KG Hansastr. 27 32423 Minden Phone: +49571 887-0 | Fax: +49571 887-169 Email: info.de@wago.com | Web: www.wago.com





The mounting plate for distribution connectors can be mounted using commercially available screws or nail-drive anchors.



The distribution connectors are latched when mounted on the mounting plate.



To release the distribution connector, unlock the latch using a screwdriver.



All distributor connections are locked and protected against accidental disconnection directly after mating. Locking of any connection is released using a screwdriver, even if all connections are in use.

Product family

<i>WINSTA</i>® MIDI Show all products from the family

Subject to changes. Please also observe the further product documentation!

WAGO Kontakttechnik GmbH & Co. KG Hansastr. 27 32423 Minden Phone: +49571 887-0 | Fax: +49571 887-169 Email: info.de@wago.com | Web: www.wago.com